

InLoox 9 for Outlook Product Presentation

The Project Management Software for Microsoft Outlook







Content

- Project management in Outlook
- A project in detail
- Checklists
- Task management
- Project time tracking and documentation
- Budgets and reports



Project management software for Outlook

InLoox for Outlook is...

- ...directly integrated in Microsoft Outlook •
- ...reliable and customizable •
- ...the solution for professional project • management

- easy-to-use + 50,000 users
- = a solution that works

InLoox for Outlook includes...



Project planning



Task management



Budgets



Time tracking



Document management

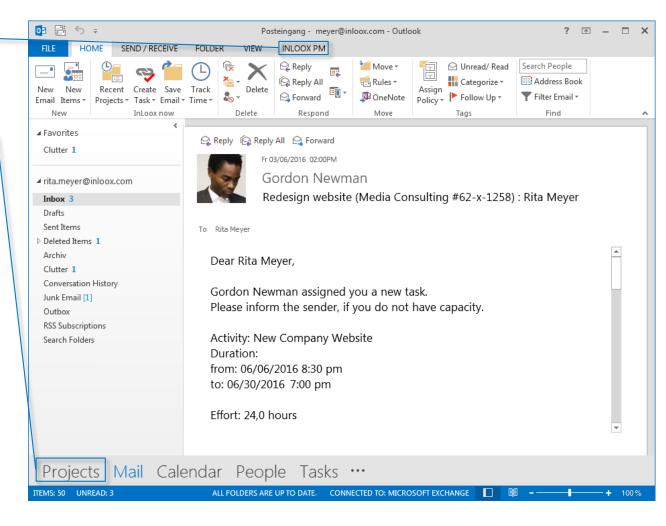


InLoox erweitert Microsoft Outlook

InLoox is directly accessible in Microsoft Outlook with just one click.

Create **visual project dashboards** comprised of various diagram options and data sources.

The **project list** gives you an overview of all projects in InLoox. Use custom rules to highlight certain projects.





A project in detail

🗶 日 C Ŧ Ť × Media Consulting (62-X-1266) - InLoox PM Project _ 0 0 \sim Search project... START EDIT VIEW REPORTS R Tasks Planning Budget Save and Management Lists Mind Mans Time Documents Budgets Close Overview Actions Section Pe Project Note Name Media Consulting Please request a paper sample in advance! 2015-0005 Number Notify 🔻 Team Post Note Division -Marketing 0001 Inovue Ltd. Customer -Gordon Newman Monday, August 24, 2015 6:41 PM 🔺 🦪 🗙 Category -Key Project; New Business The following print shops should be considered: www.cheap-print.com No. Staff www.printshop.com www.online-printing.com Project Manager Rita Meyer --> Please request quotations! Ella MacGregory; David Smith Team Customer Greg Muller 🔺 🦪 🗙 Rita Meyer Monday, August 24, 2015 6:38 PM Partner Gordon Newman I have inserted my remarks as comments. Please discuss the visual concept for the posters and brochure with the photographer. More Status / Date ¥ Status In Progress Monday, August 24, 2015 Ende Thursday, March 31, 2016 V Start Max Schiller Monday, August 24, 2015 6:35 PM 🔺 🦪 🗙 I've completed the text concept for the brochure: Text concept brochure @Team: Please review!

Clearly structure your project information with InLoox for Outlook.

InLoox uses your Outlook contacts as resources for projects. **Project responsiblities** are clearly defined.

Use **custom fields** to enhance your InLoox as you need it.

Use **project notes to** communicate with your project team. You can format the comments as needed.

Team members can file **project requests** and management can approve or reject them.



Lists

Lists

Create **checklists** for your projects and view them in the **list or card view**.

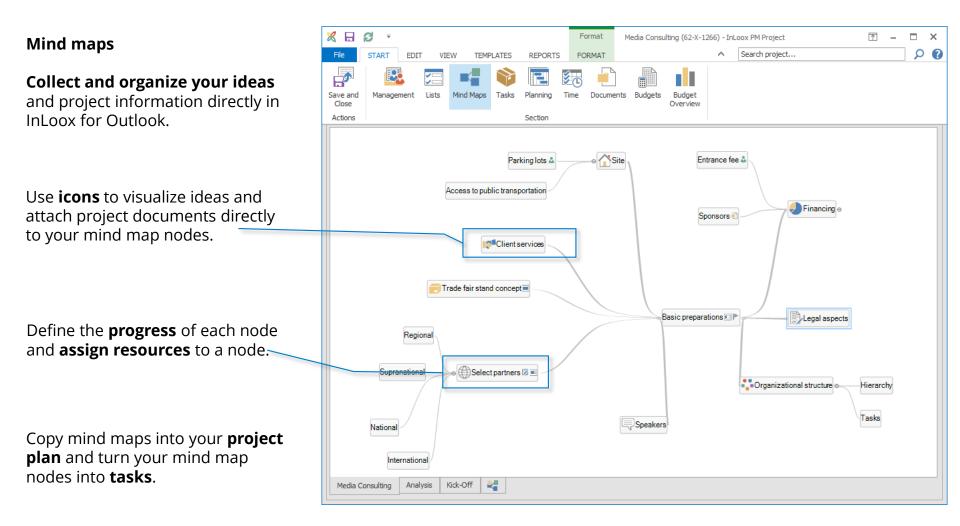
Customize your lists according to your own needs.

Link lists to **project elements** such as tasks ofr documents.

🗶 🔒 🥩 🔻 Media Consulting (2015-0006) - InLo	oox PM Project 🗖 🗕 🗆 🗙
File START EDIT VIEW TEMPLATES REPORTS	∧ Search project ♀ ?
Save and Management Lists Mind Maps Tasks Planning Time Documents Budgets Budget Overview	
Actions Section	
Acuons	
Drag a column header here to group by that column	✓ List — X
Description Done	Name With off
Project goals and results	Name Kick-off
Appoint team members	Visible only to me
Compile contact information	
Create a preliminary project plan	Fields 📥
Meeting agenda	New field
Determine meeting participants	Description Text
Place, date and duration of the meeting	Done Checkbox
Reserve meeting room	
Order catering	C Links▲
Send out invitations	New relation
Double-check	
Prepare presentation	Determine meeting participants
Send out agenda to participants	Define project goals X Determine meeting participants X Prepare Kick-Off Meeting X Kick-Off-Meeting,pptx X
Kick-Off	



Collect, structure and brainstorm ideas





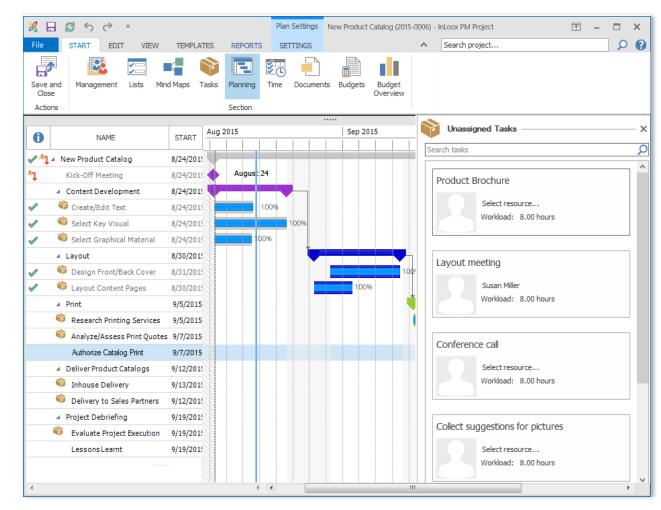
Task management

Tasks

Create, assign and organize your tasks in a virtual Kanban board – independently from your project schedule.

Leave a comment on a task and automatically notify team members about any changes.

Drag and drop tasks into your project plan to **assign them to an activity**. The **project's progress** will **update automatically** as soon as a task is marked as "Done".





Visualize staff workload

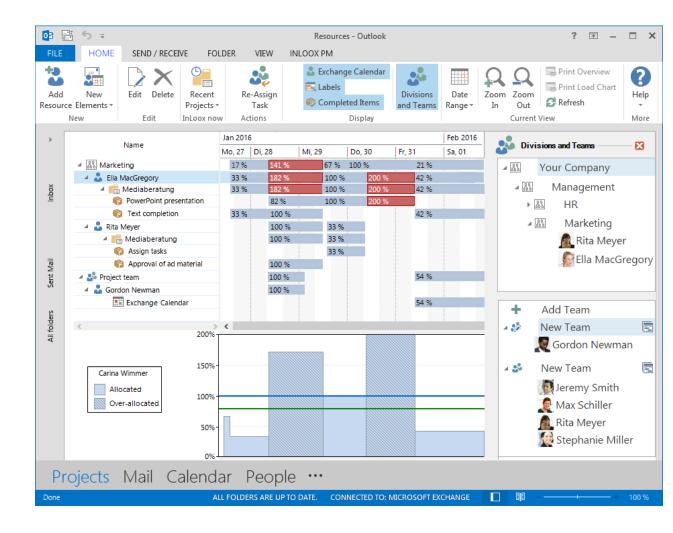
Ressource & workload management

Keep an eye on your team's workload with InLoox for Outlook.

Get a comprehensive overview of your **team's workload** and the **utilization of equipment**.

InLoox for Outlook also takes information from your **Exchange calendar** into account.

Display the workload of specific **teams or departments.**





Keep your project schedule under control

Project scheduling

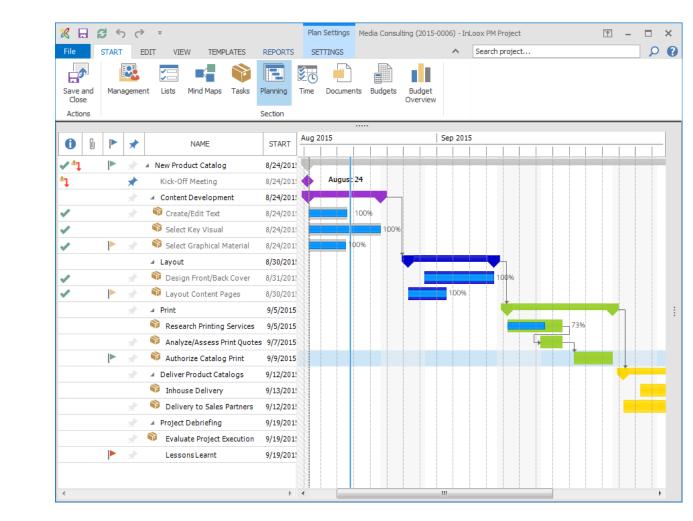
Plan simple or complex projects with InLoox for Outlook.

Critical path

Critical planning elements are highlighted in red.

Synchronization

Synchronize planning elements such as activities and milestones with Outlook Tasks or the Outlook Calendar.





Professional project planning

Efficient scheduling

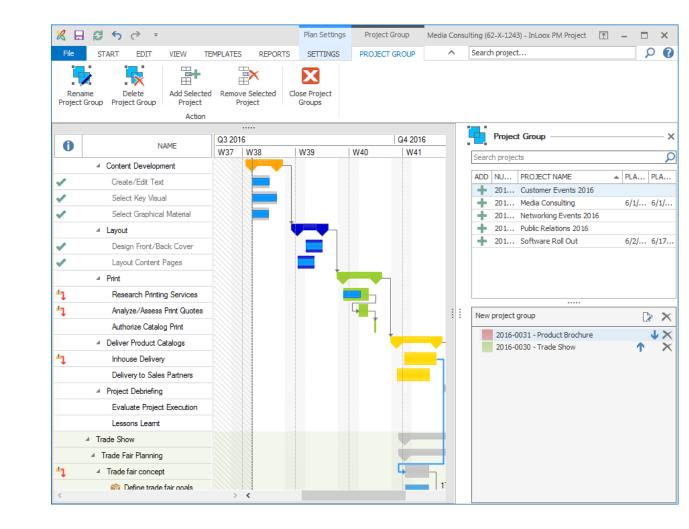
Display constraints, dependencies and the work calendar in InLoox for Outlook.

Project groups

Connect project plans of interdependent projects to get an overview of multiple projects at once.

Calendar view

The global calendar shows activities and milestones of each of your projects in one calendar view.





Rückmeldungen zum Projektfortschritt

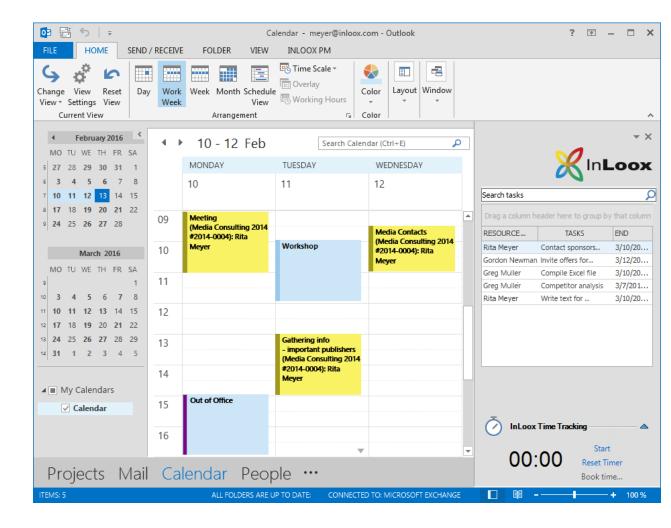
InLoox for Outlook notifies project team members of new or overdue tasks.

The Outlook calendar and InLoox project plan are always synchronized and up-to-date.

Your open tasks are always in sight ín the tasks side panel.

Display task details with just one click.

Mark a completed task as "Done" and the project plan will update itself.





Project time tracking

Time tracking

InLoox for Outlook makes it easy to track time and record the effort needed to complete tasks.

InLoox for Outlook can also take Outlook data (e.g. the sent date of emails) into account to create time tracking entries.

Time tracking with the stop watch

Time how long you need to complete a task and assign it directly to a specific project.

	5 =			Time tra	acking entries - Out	look			?	<u> </u>	×	
FILE	HOME	SEND / RECEIVE	FOLDER	VIEW INLOOX	PM							
Recent	Tasks Doc	uments Calendar		s People Workload H	listory Dashboard	Stopwatch Task	? Help					
Projects *	105105 000		inite intojece		story busilibourd	List	*					
General			Views			More						
		<			Seard	n time tracking					ρ	
🔺 🎇 Proj	ects					-					-	
📦 Work Packages		PERFORMED	PERFORMED BY									
🕘 Doci		DESCRIPTION		ACTIVITY	FLAG	PROJECT NAME	START	END	DURATION	DOCUMENTS	S	
Cale		✓ PERFORM	ED BY: Gordon M	lewman (10,5 h)								
🛛 🔂 Time		Cooperation pa	rtner research	Research		CAD Analysis	2/24/2014	2/24/2014	04:00			
🛛 🔚 Proje		Analysis comple	etion	Competitor analysis		Media Consulting	4/30/2014	4/30/2014	02:00			
▷ 🔠 Cont		Correcting			x	Media Consulting	3/3/2014	3/3/2014	03:00			
🔯 Reso		Approval of				Trade Fair Stand	8/12/2014	8/12/2014	01:30			
👂 💼 Histo	ory	✓ PERFO										
👂 📻 Dash	nboard	PowerPoint	ır 🔊	Loox		Cost reduction	3/12/2014	3/12/2014	03:30			
		Meeting wit		Start		Media Consulting	5/21/2014	5/21/2014	03:00			
		Design con				Media Consulting	7/2/2014	7/2/2014	02:20			
		Assigning v	00:33	Reset Timer		Trade Fair Stand	2/17/2014	2/17/2014	03:00			
		✓ PERFO		Track Time								
		Prepare Kick-off	r Meeting	Kick-Off		CAD-Analyse	2/17/2014	2/17/2014	01:30			
		Compile compe	titor analysis	Competitor analysis		Media Consulting	6/11/2014	6/11/2014	05:00			
		Credit negotiati	ons	Credits		Kostenreduzierung	4/16/2014	4/16/2014	03:00			
Proj	ects N	Mail Cal	endar	People …								
Done			ALL FOLD	ERS ARE UP TO DATE.	CONNECTED TO:	MICROSOFT EXCHAN	GE 🔲	■	-	+ 10	0 %	



Smart document management

Consistent structure

Organize project documents according to your own filing structure.

InLoox for Outlook supports:

- Local drives
- Networks
- Internet links
- Microsoft SharePoint sites

Document preview

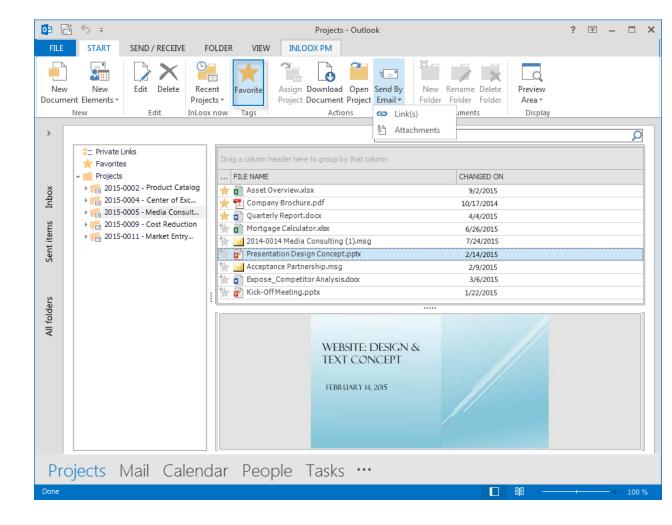
Preview your documents directly in InLoox for Outlook.

Send as email

Send project documents via email directly in InLoox.

Favorites

Favorite important documents to find them more quickly.





Attach emails with just one click

Assign emails, including attachments, directly to a project

InLoox is always accessible in the Outlook ribbon. This enables you to quickly add emails as a document to a project with just one click.

📴 📰 🥌 🗸	Posteingang - meyer@inloox.com - Outlook ? 🗇 🗕 🗖 🗙
FILE HOME SEND / REG	CEIVE FOLDER VIEW INLOOX PM
,	Save Track Image: Construction of the second s
New InLoox Image: Arrow of the second state of t	Recent projects d Move Tags Find 2016-0031: Product Brochure ard pM 2016-0032: Rita Meyer's Project eWman 2016-0029: Customer Events 2016 absite (Media Consulting #62-x-1258) : Rita Meyer 2016-0028: Software Roll Out absite (Media Consulting #62-x-1258) : Rita Meyer 2016-0026: Public Relations 2016 box Choose Project and take Gordon Newman assigned you a new task. Please inform the sender, if you do not have capacity. Activity: New Company Website Duration: from: 06/06/2016 8:30 pm to: 06/30/2016 7:00 pm Effort: 24,0 hours and take
5	Calendar People Tasks ••• All Folders are up to date, connected to: microsoft exchange 🔲 💷 – — – – – – – – – – – – – – – – – – –
ITEMS: 50 UNREAD: 3	ALL FOLDERS ARE UP TO DATE. CONNECTED TO: MICROSOFT EXCHANGE 🔲 💵 🗕 — — 🕇 100 %



Project budgets made easy

Defining a project budget is easy with InLoox for Outlook: Compare **planned and actual expenses and revenues** and keep your budget spending under control.

InLoox uses **planning positions**, time **tracking entries** and **third-party-costs** to calculate the project budget.

You can also bill **continuous project costs.**

InLoox automatically accesses prices, quantity and units from a **company-wide budget positions index**.

🗶 🗔 😂 🔹	Budget Item Media Consu	sulting (62-X-1243) - InLoox PM Project 🕅 🗕 🗖 🗙
File START EDIT VIEW TEMPLATES REPOR	TS BUDGET ITEMS	∧ Search project
New Planned New Planned New Actual Expense Revenue Expense Budget	pet Delete Budget Paste	
Budget	1	Action
EXPENSE/REVENUE PLAN/ACTUAL	Drag a column header here to group by	y that column IS BILLABLE General X
DATE NAME TOTAL	1 Product Brochure	Name Layout meeting
✓ Expense (\$2,240.00)	2 Layout meeting	Description Comparison of estimated costs
✓ Actual (\$0.00)	3 Layout meeting	
7/14/2016 Expense (actual, time tracking) \$ 0.00	4 Conference call	es 🔽 🎦 Pricing — 🔺
✓ Plan (\$2,240.00)	5 Collect suggestions for pictures 6 Choose cover	
7/14/2016 Expense (plan, resource \$ 2,240.00	7 Vote for top 3	Quantity 8.00 Unit(s) Hours V
✓ Revenues (\$21,600.00)		Price
✓ Plan (\$21,600.00)		Purchase price \$40.00 Total \$320.00
7/29/2016 Services \$ 21,600.00		Sales price \$60.00 Total \$480.00
		Performed by Susan Miller.
		v



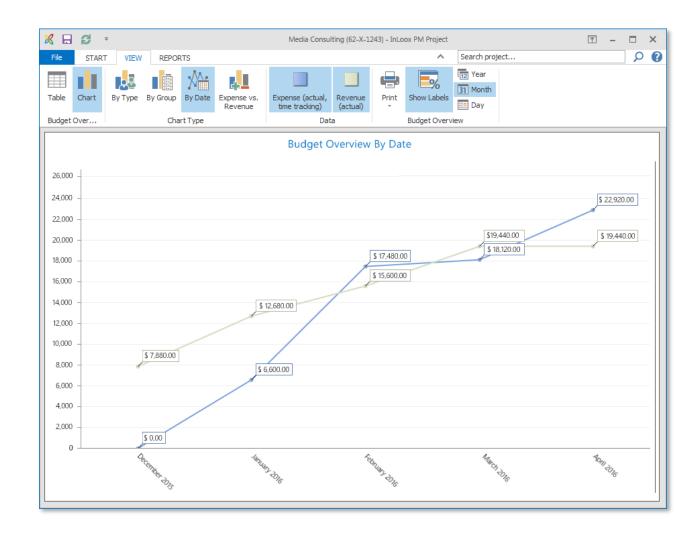
A **comparison of planned and actual expenses** is visualized in graphs and diagrams.

InLoox is your early warning system – **budget overruns are highlighted** to alert you to possible financial risks.

Select different **types of cost items** to be displayed.

Automatically generate **monthly cost projections** to help you track project costs.

Budget overview





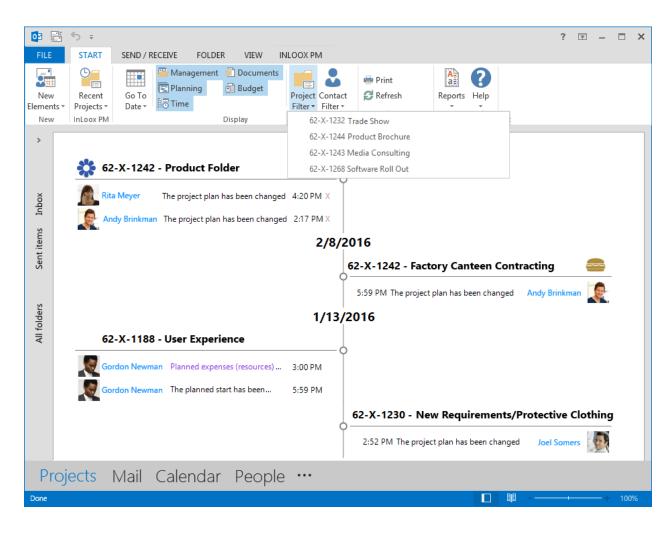
Project timeline

Project history

The **project timeline** displays important changes in all your projects chronologically.

Click on a project or project element to **directly access** it.

Use filters to only see **your own projects** or to only see **changes made on a specific date**.





Create comprehensive reports

Create a project report with just one click and make them available in various formats

Supported formats are: Microsoft Word, Excel, RTF, PDF, HTML etc.

Customize report templates with the **InLoox Report Designer** (standard feature).

- F	START VIEW REPORTS				~							
	🔀 Print Options				×							
C	Print target					xpenses racking)						
et Ov	🖶 \\s3\D5 - Team			<u>C</u> hange	e	Ch						
	Direct <u>t</u> o	A Preview	v	<u>Option</u>	IS	. Actual						
lting		🖶 Printer				D						
ction	Save options permanently	y C Preview				0 \$1						
enand		Presentation				0 5						
1	Options	Adobe PDF Fo	rmat			0 5						
		XHTML/CSS F				0 \$1						
	F <u>i</u> rst page:	Multi-Mime H		1	* *							
		Microsoft Exce										
	Pages:	Microsoft Wo										
	● A <u>I</u> I	Rich Text Forn										
	O Page range(s)	Microsoft XPS										
	O Page Lange(s)	Multi-Page TI				0						
	(Enter pages or rang		FF Picture	e.g. '1,3-4,10-	-')							
0 -	(Enter pages or rang	TIFF Picture	rr Picture	e.g. '1,3-4,10	-')							
		TIFF Picture	rr Picture	e.g. '1,3-4,10								
	(Enter pages or rang Pri <u>n</u> t:	TIFF Picture		e.g. '1,3-4,10-	-')							
0	Pri <u>n</u> t:	PIC IFF Picture PNG Picture IFG Picture Bitmap Picture	e	e.g. '1,3-4,10								
	Pri <u>n</u> t:	PICE IFF Picture PNG Picture JPEG Picture Bitmap Picture Metafile Pictu	e	e.g. '1,3-4,10								
0		Jee Alter TIFF Picture PNG Picture JPEG Picture Bitmap Picture Metafile Picture File	e re (EMF)			DATA REVIEW	W VIEW					
0	Pri <u>n</u> t:	TIFF Picture PNG Picture JPEG Picture Bitmap Picture Metafile Pictur File HTML Forma	e re.(EMF) III IIIIIIIIIIIIIIIIIIIIIIIIIIIIIIIII		FORMULAS		W VIEW					
0 -	Pri <u>n</u> t:	 TIFF Picture PNG Picture JPEG Picture Bitmap Picture Metafile Pictur File HTML Forma HTML jQuery 	e re (EMF) THE START INSER TO BA Calibri	RT PAGE LAYOUT		e- 😹 🛛		R Bedingte	-	le Zellenformatvorl	Texton	chen - 💽
0	Pri <u>n</u> t:	 TIFF Picture PNG Picture IPEG Picture Bitmap Picture Metafile Picture File HTML Forma HTML JQuery Microsoft Po 	e re (EMF) FILE START INSER Calibri	rt PAGE LAVOUT - [11 -] A* 4 - [11 -] ⊉ - ▲		 ●・ ●・ ● ●・ ● ●・ ● ●・ ●・	Standard	R Bedingte	Als Tabell	lle Zellenformatvorl	lagen 🖉 Löse	chen - 💽
0 -	Pri <u>n</u> t:	 TIFF Picture PNG Picture IPEG Picture Bitmap Picture Metafile Picture HTML Forma HTML Forma HTML jQuery Microsoft Po Pinwriter (TT 	e re (EMF) FUL START INSER Enfloren Cathori Fridgen F K U	tT PAGE LAVOUT - 11 - A* J 2 - 1 - 2 - ▲ Schuttur	✓ FORMULAS A [*] Ξ Ξ Ξ Ξ	 ●・ ●・ ● ●・ ● ●・ ● ●・ ●・	Standard 27 - % and *d	Bedingte Formatierun	Als Tabell g = formatierer	lle Zellenformatvorl	lagen 🖉 Löse	chen •
0 -	Pri <u>n</u> t:	 TIFF Picture PNG Picture IPEG Picture Bitmap Picture Metafile Picture HTML Forma HTML jQuery Microsoft Po Pinwriter (TT) SVG Format 	e re (EMF) FIL START INSEE Endigen & F K U Witchensblage 5 Al - I × S	tT PAGE LAVOUT - 11 - A* J 2 - 1 - 2 - ▲ Schuttur	✓ FORMULAS A [*] Ξ Ξ Ξ Ξ	 ●・ ●・ ● ●・ ● ●・ ● ●・ ●・	Standard 27 - % and *d	Bedingte Formatierun	Als Tabell g = formatierer	lle Zellenformatvorl	lagen 🖉 Löse	chen •
10 - 10 - 10 -	Pri <u>n</u> t:	 TIFF Picture PNG Picture IPEG Picture Bitmap Picture Metafile Picture HTML Forma HTML Forma HTML jQuery Microsoft Por Pinwriter (TT SVG Format Text (CSV) Fo 	e re (EMF) FIL START INSEE Endigen & F K U Witchensblage 5 Al - I × S	17 PAGE LAYOUT - 11 - A* <i>i</i> 1 - 10 - △ - △ Sovitant ✓ <i>K</i>	✓ FORMULAS A [*] Ξ Ξ Ξ Ξ	 ●・ ●・ ● ●・ ● ●<!--</td--><td>Standard 27 - % and *d</td><td>Bedingte Formatierun</td><td>Als Tabell g = formatierer</td><td>lle Zellenformatvorl</td><td>lagen 🖉 Löse</td><td>chen - 💽 mat - 🧶</td>	Standard 27 - % and *d	Bedingte Formatierun	Als Tabell g = formatierer	lle Zellenformatvorl	lagen 🖉 Löse	chen - 💽 mat - 🧶
0 -	Pri <u>n</u> t:	 TIFF Picture PNG Picture IPEG Picture Bitmap Picture Metafile Picture HTML Forma HTML Forma HTML JQuery Microsoft Poy Pinwriter (TT SVG Format Text (CSV) Fo Text (Layout) 	e re (EMF) FUL START INSER Endugen & Calibei F K U Mitchensblage 5 Al * I × A B 2 B Project O	T PAGE LAYOUT -]11 - Å* / 1 - ⊡ - ▲ Schuttant ✓ Å C verview	✓ FORMULAS A [*] Ξ Ξ Ξ Ξ	 ●・ ●・ ● ●・ ● ●<!--</td--><td>Standard 27 - % and *d</td><td>Bedingte Formatierun</td><td>Als Tabell g = formatierer</td><td>lle Zellenformatvorl</td><td>lagen For Ze</td><td>chen - E mat - E Ben N</td>	Standard 27 - % and *d	Bedingte Formatierun	Als Tabell g = formatierer	lle Zellenformatvorl	lagen For Ze	chen - E mat - E Ben N
10 - 10 - 10 -	Pri <u>n</u> t:	 TIFF Picture PNG Picture IPEG Picture Bitmap Picture Metafile Picture HTML Format HTML JQuery Microsoft Poy Pinwriter (TTT SVG Format Text (CSV) Fo Text (Layout) 	e re (EMF) FUL START INSER Endugen & Calibei F K U Mitchensblage 5 Al * I × A B 2 B Project O	xt PAGELAVOUT - 11 - Å* A - □ - △ - △ Solvitan ✓ Å C	✓ FORMULAS A [*] Ξ Ξ Ξ Ξ	 ●・ ●・ ● ●・ ● ●<!--</td--><td>Standard 27 - % and *d</td><td>Bedingte Formatierun</td><td>Als Tabell g = formatierer</td><td>lle Zellenformatvorl</td><td>lagen For Ze</td><td>chen - E mat - C Ben N</td>	Standard 27 - % and *d	Bedingte Formatierun	Als Tabell g = formatierer	lle Zellenformatvorl	lagen For Ze	chen - E mat - C Ben N
10 - 10 - 10 -	Pri <u>n</u> t:	 TIFF Picture PNG Picture JPEG Picture Bitmap Picture Metafile Picture Metafile Picture HTML Format HTML jQuery Microsoft Poy Pinwriter (TT SVG Format Text (CSV) Fo Text (Layout) XML Format 	e re (EMF) U START INSER Calibri F K J Mutchenability Al S A Project O D B S A B S A B S A Calibri F K J Mutchenability B S A B	T PAGE LAYOUT -111 - Å* -11 - Å* - ▲ Souttaut ✓	✓ FORMULAS A [*] Ξ Ξ Ξ Ξ	 ●・ ●・ ● ●・ ● ●<!--</td--><td>Standard 27 - % and *d</td><td>Bedingte Formatierun</td><td>Als Tabell g = formatierer</td><td>lle Zellenformatvorl</td><td>lagen For Ze</td><td>chen - E mat - e Ben N</td>	Standard 27 - % and *d	Bedingte Formatierun	Als Tabell g = formatierer	lle Zellenformatvorl	lagen For Ze	chen - E mat - e Ben N
10 - 10 - 10 -	Pri <u>n</u> t:	 TIFF Picture PNG Picture JPEG Picture Wetafile Picture Metafile Picture HTML Format HTML jQuery Microsoft Poy Pinwriter (TT SVG Format Text (CSV) Fo Text (Layout) XML Format 	e re (EMF) I I START Nose F K J Mutchenablinge 5 Project O' Pugekt Mediaberri 8	T PAGE LAYOUT -111 - Å* -11 - Å* - ▲ Souttaut ✓	✓ FORMULAS A [*] Ξ Ξ Ξ Ξ	 ●・ ●・ ● ●・ ● ●<!--</td--><td>Standard 27 - % and *d</td><td>Bedingte Formatierun</td><td>Als Tabell g = formatierer</td><td>lle Zellenformatvorl</td><td>lagen For Ze</td><td>chen - E mat - e Ben N</td>	Standard 27 - % and *d	Bedingte Formatierun	Als Tabell g = formatierer	lle Zellenformatvorl	lagen For Ze	chen - E mat - e Ben N
10 - 10 - 10 -	Pri <u>n</u> t:	 TIFF Picture PNG Picture IPEG Picture Bitmap Picture Metafile Picture HTML Format HTML Format Microsoft Por Pinwriter (TT SVG Format Text (CSV) For Text (Layout) XML Format 	e re (EME) Cultor START INDER Erdugen & Cultor R K U Datchensbage TS A1 * I × A 8 1 2 3 Project Or 5 5 6 7 Vojek: Mediaberi 6 7 Vojek: Mediaberi 8 9 6 7 1 1 1 1 1 1 1 1 1 1 1 1 1	xt PAGE LAVOUT -11 - A* A - □ - □ - △ - △ Schuttan ✓ A C VETVIEW wy. June 2nd 2016 stang(2016.6024) Plankosten	FORMULAS A B S Austrick D E Pankosten	€ - E E E E E E E E E E E E E E E E E E	Rosten	Redingte Formatierun H	Als Tabell g = formatierer	J K	lagen Fon 2e L	chen - mat - tien N Loc
10 - 10 - 10 -	Pri <u>n</u> t:	 TIFF Picture PNG Picture IPEG Picture Bitmap Picture Metafile Picture HTML Format HTML JQuery Microsoft Por Microsoft Por Pinwriter (TT) SVG Format Text (CSV) For Text (Layout) XML Format 	e re (EMF) RLL START INSER Endugen & Calleri E K U Discherologie To A1 * I × I A1 * I × I Budget Overvie 6 7 Project Or Budget Overvie 6 6 0 Gruppenname 10 10 10 10 10 10 10 10 10 10		FORMULAS A B S Autom D E Pennicosten Audom S.SSE,00 e ^T	P - P = C C C C C C C C C C C C C C C C C C	Renderd 2 - 96 000 *d Zahi G Kosten Andere 2.100,00 e	R Bedingte Formatierun H H Erribse Geptant 90,00 € [™]	Als Tabell g + formative Formative I Eriose 3.820,00 e	J K Marge Geplant 4.665.00 C	lagen Fon 2e Profit 440,00 ¢	chen - mat - tien N N Soli-lat Vergi 5.106
	Pri <u>n</u> t:	 TIFF Picture PNG Picture IPEG Picture Bitmap Picture Metafile Picture HTML Forma HTML Forma HTML jQuery Microsoft Poy Microsoft Poy Pinwriter (TTT SVG Format Text (CSV) Fo Text (Layout) XML Format 	E Fre (EMF) Calified START Notes F K Li Calified F K Li A A B Calified F K Li A B Calified F K Li A B Calified F K Li Calified F F K Li Calified F F F F F F F F F F F F F F F F F F F		FORMULAS	Pr - Pr - S mathematical States - S tung ns F Vorgangs- kosten	Renderd 2 - 96 000 *sil Zahi G Kosten Andere	R Bedingte Formatierun H	Als Tabell g = formative Formative I	J K Marge Geplant	lagen Er Los Fon Ze Profit	chen - mat - tten nLoo

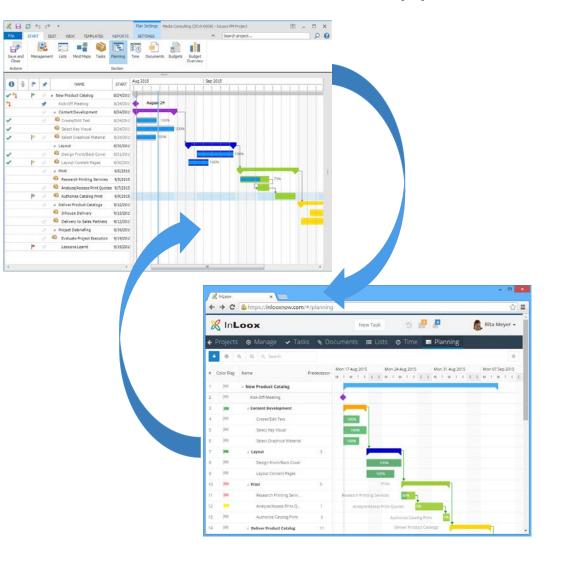


In combination with InLoox 9 Web App

Use InLoox for Outlook in combination with InLoox Web App

Work on one project data base, keeping all your project data up-todate – whether you access it via InLoox for Outlook or Web App.

InLoox Web App makes it easy to collaborate with external project partners, geographically dispersed project team members, and anybody who is not using Outlook.





In your local network or as a service



InLoox for Outlook in your network

Recommended for

- ✓ Enterprises and globally operating businesses
- ✓ SMBs with their own IT department
- Everyone who wants to host their project data on their own servers



InLoox for Outlook as SaaS

Recommended for

- ✓ Departments without IT support
- ✓ Freelancers
- ✓ Small businesses



General information

- InLoox has been a standard software since 2003
- Over 50,000 users worldwide
- Available in 5 languages
- Customers in 50 countries, on 5 continents



Read how InLoox helped companies across all industries become more efficient, productive and competitive: http://www.inloox.com



Thank you for your attention!

InLoox for Outlook and InLoox Web App are software distributed by:

InLoox GmbH | Kantstr. 2 | D-80807 Munich Phone: +49 (0)89 358 99 88 - 0 | Fax: +49 (0)89 358 99 88 - 99 Email: info@inloox.com | www.inloox.com

Alle in diesem Dokument genannten Produktnamen, Produktbezeichnungen und Logos sind eingetragene Warenzeichen und Eigentum der jeweiligen Rechteinhaber.

Test InLoox 30 days for free (trial ends automatically): <u>https://www.inloox.com/free-trial/</u>